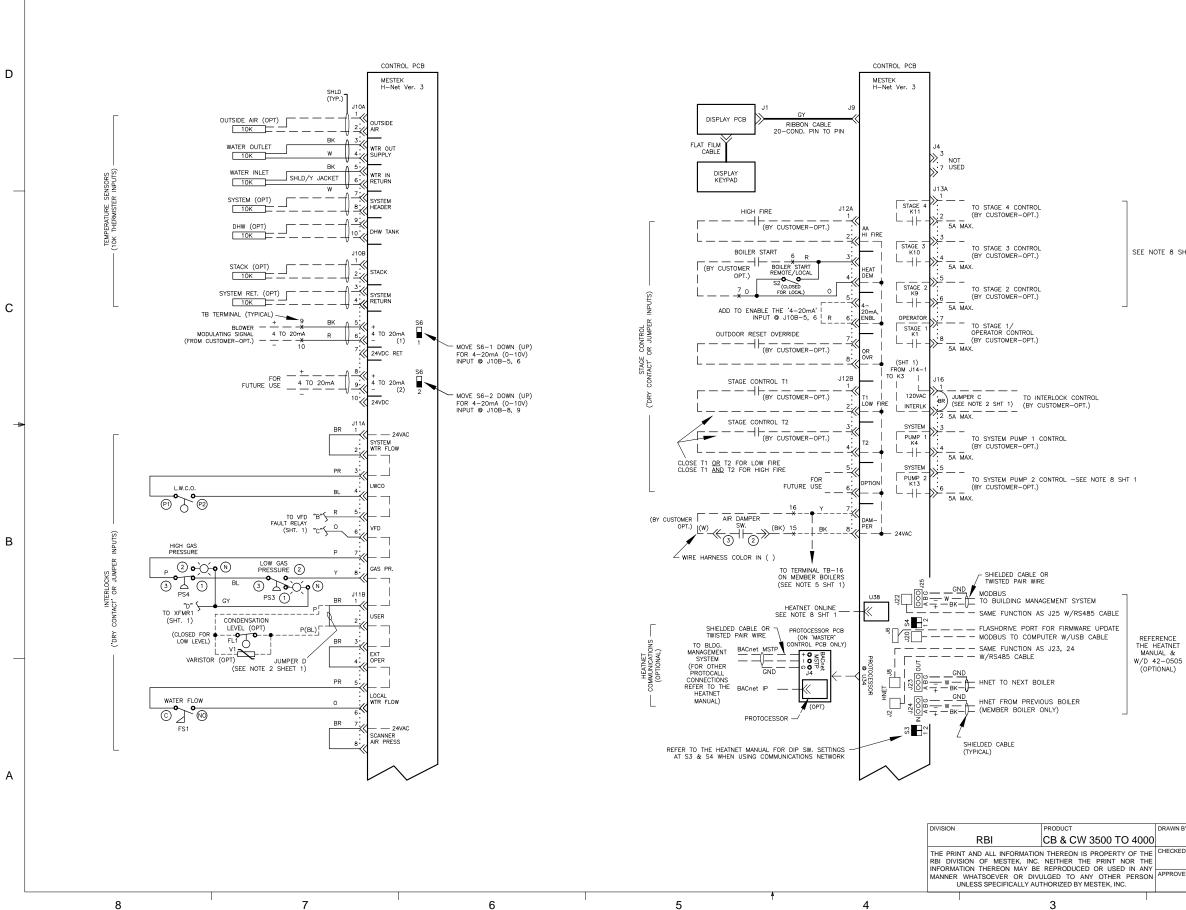


1	

REVISIONS					
REV.	EN NO.	DATE	DRAWN BY	APPROVED	
D	10754 12/01/16		LAH	JAS	



5

4

4

3

7

8

С

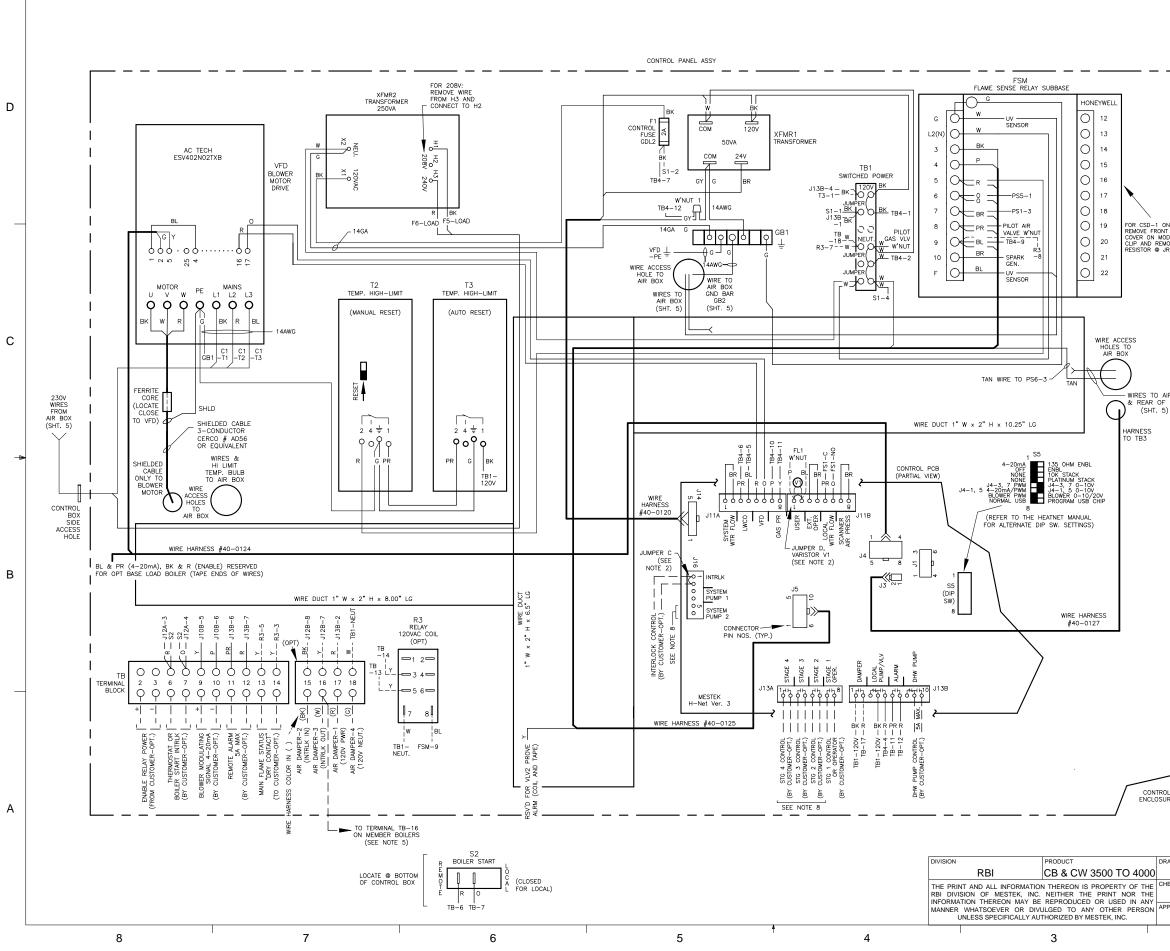
D

В

А

## 208/220-240∨ 3ø 60HZ

	DRAWN BY	DATE	DRAWING DESC	DRAWING DESCRIPTION		
)	RT	08/28/12	LADDER DIAGRAM			
	CHECKED BY	DATE	DRAWING NUM	BER		
	RT	08/28/12	42-0608			
1	APPROVED BY	DATE	SHEET	SHEET SIZE	SCALE	REVISION
	JPC	08/28/12	2 of 6	В	N/A	D
2				1		



8

6

5

4

3

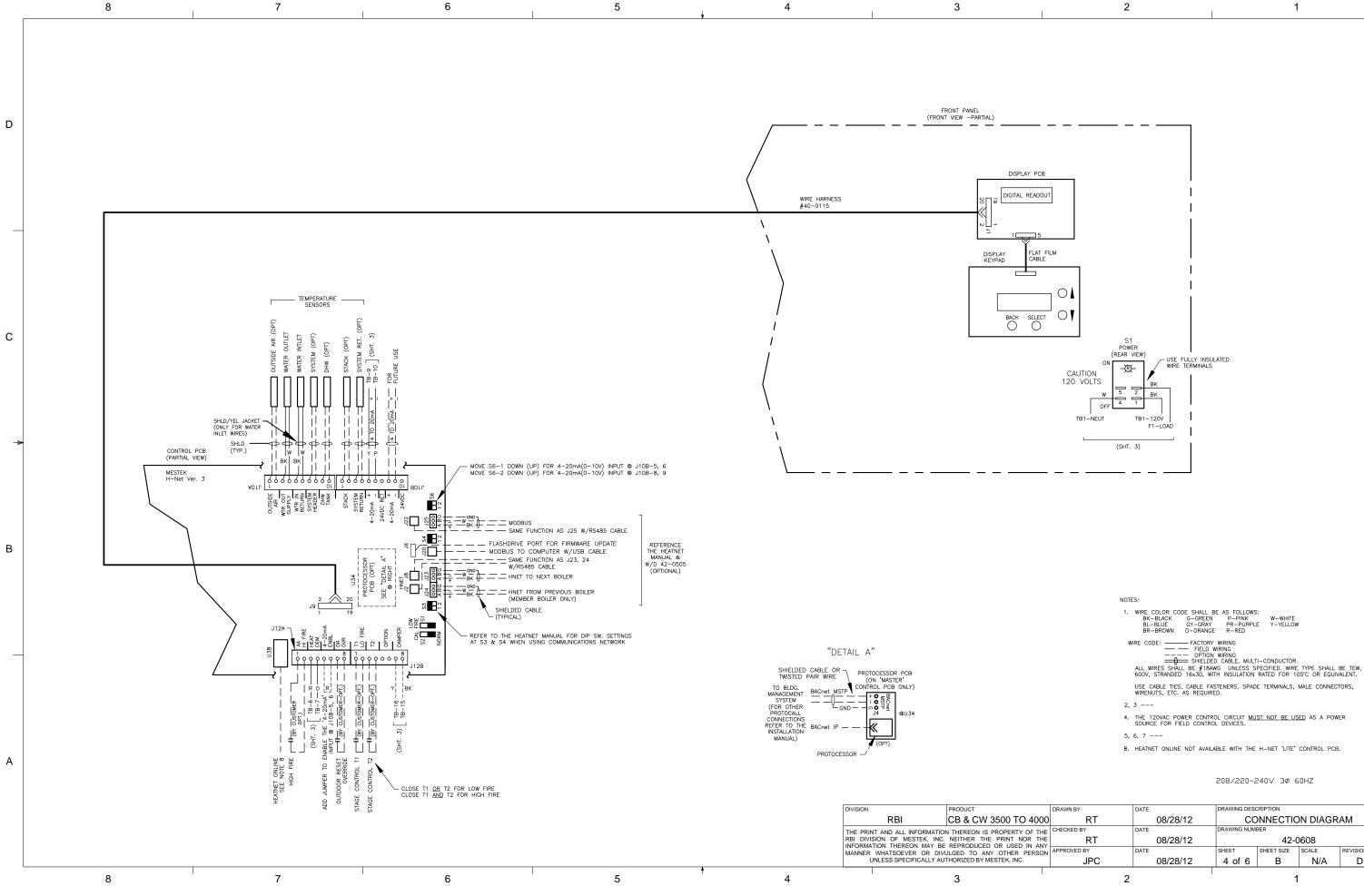
2	1	1	
HONEYWELL 12 13 14 15 16 17 18 19 19 19 FOR CSD-1 ONLY: COVER FONT COVER FONT COVER FONT COVER FONT COVER ON MODULE. CUP AND PREMOVE - RESISTOR @ JR2.			D
WIRE ACCESS HOLES TO AIR BOX WIRES TO AIR BOX & REAR OF BOILER (SHT. 5) HARNESS			С
INBL TO TB3 NOTE NBL 1. W TACK 1020 1020V 38 CHIP JAL ICSS) ALL USE USE 2. F JUM JUM JUM JUM JUM JUM G, 7 8. S	IRE COLOR CODE SHALL BE BK-BLACK G-GREEN BL-BLUE GY-GRAY BR-BROWN O-ORANGE IRE CODE: FACTORY IRE CODE: FACTORY WIRES SHALL BE ∯1BAWG UN NDED 16x30, WITH INSULATOR CABLE TIES, CABLE FASTENE NUTS, ETC. AS REQUIRED. 'EMOVE: 'ER C WHEN USING A CUSTC CABLE TIES, CABLE FASTENE CABLE TIES, CABLE CONTROL FIELD CONTROL DEVICES. OR MULTIPLE BOULES OPERA TER/MEMBER CONFIGURATION: TER BOILER TO TERMINAL TB-	PR-PURPLE Y-YELLOW R-RED WIRING D CABLE, MULTI-CONDUCTOR LCSS SPECIFIED, WIRE TYPE SHALL BE IN RATED FOR 105°C OR EQUIVALENT. RS, SPADE TERMINALS, MALE CONNECTO	RS, B VER SOURCE LIN A ON THE
V 3500 TO 4000 IS PROPERTY OF THE E PRINC PARE DRAWN BY RT IS PROPERTY OF THE PRINC PARE DRAWN BY RT CHECKED BY DT	L.	208/220-240∨ 3ø 60HZ DRAWING DESCRIPTION CONNECTION DIAG DRAWING NUMBER 42-0608	A

RT 08/28/12 42-0608 APPROVED BY SHEET SHEET SIZE SCALE JPC 08/28/12 3 of 6 В N/A 2

1

REVISION

D







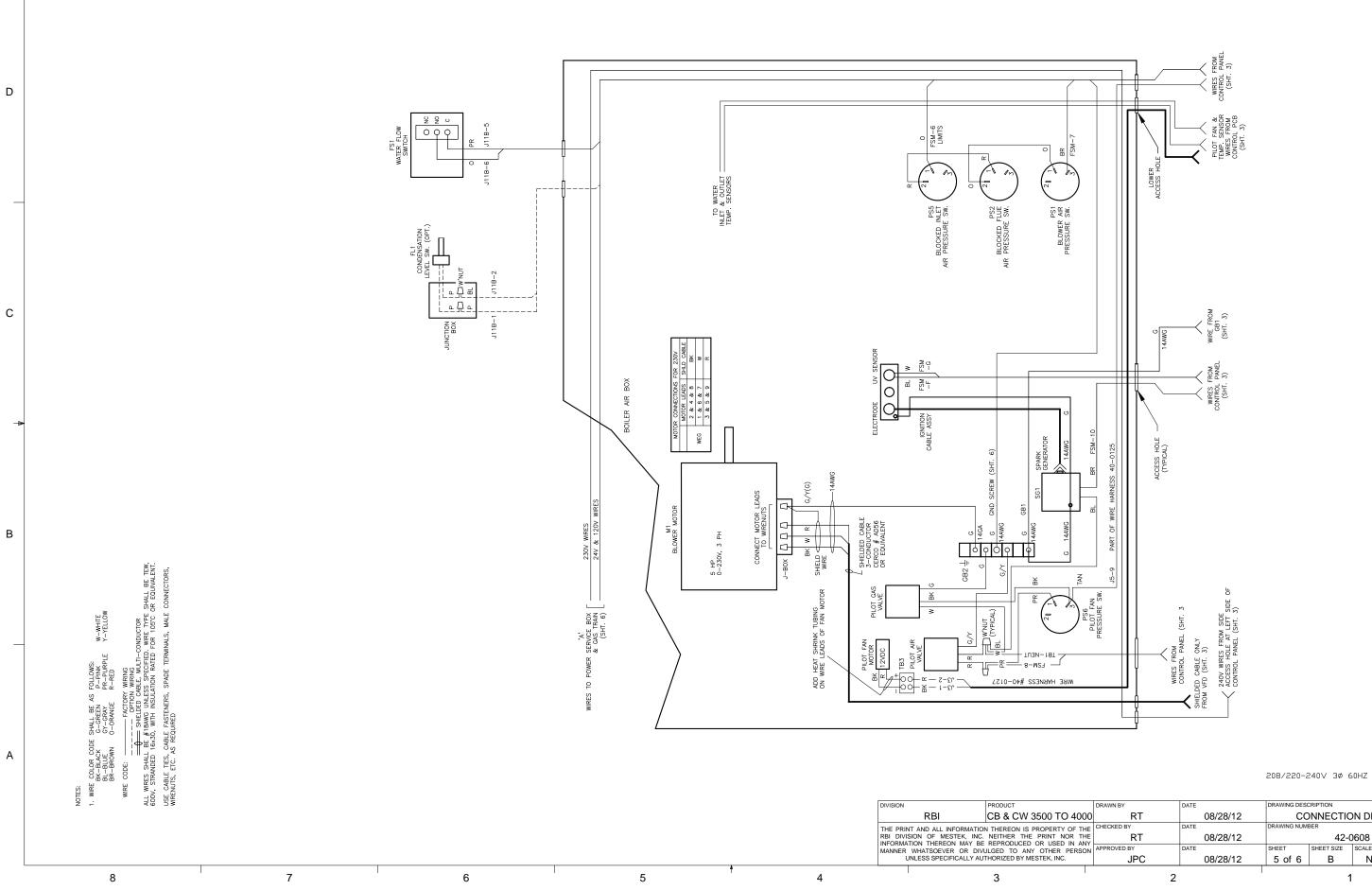
А

AWN BY	DATE	DRAWING DESCRIPTION			
RT	08/28/12	CONNECTION DIAGRAM			
ECKED BY	DATE	DRAWING NUMBER			
RT	08/28/12	42-0608			
PROVED BY	DATE	SHEET	SHEET SIZE	SCALE	REVISION
JPC	08/28/12	4 of 6	В	N/A	D
2		1			

С

D

В





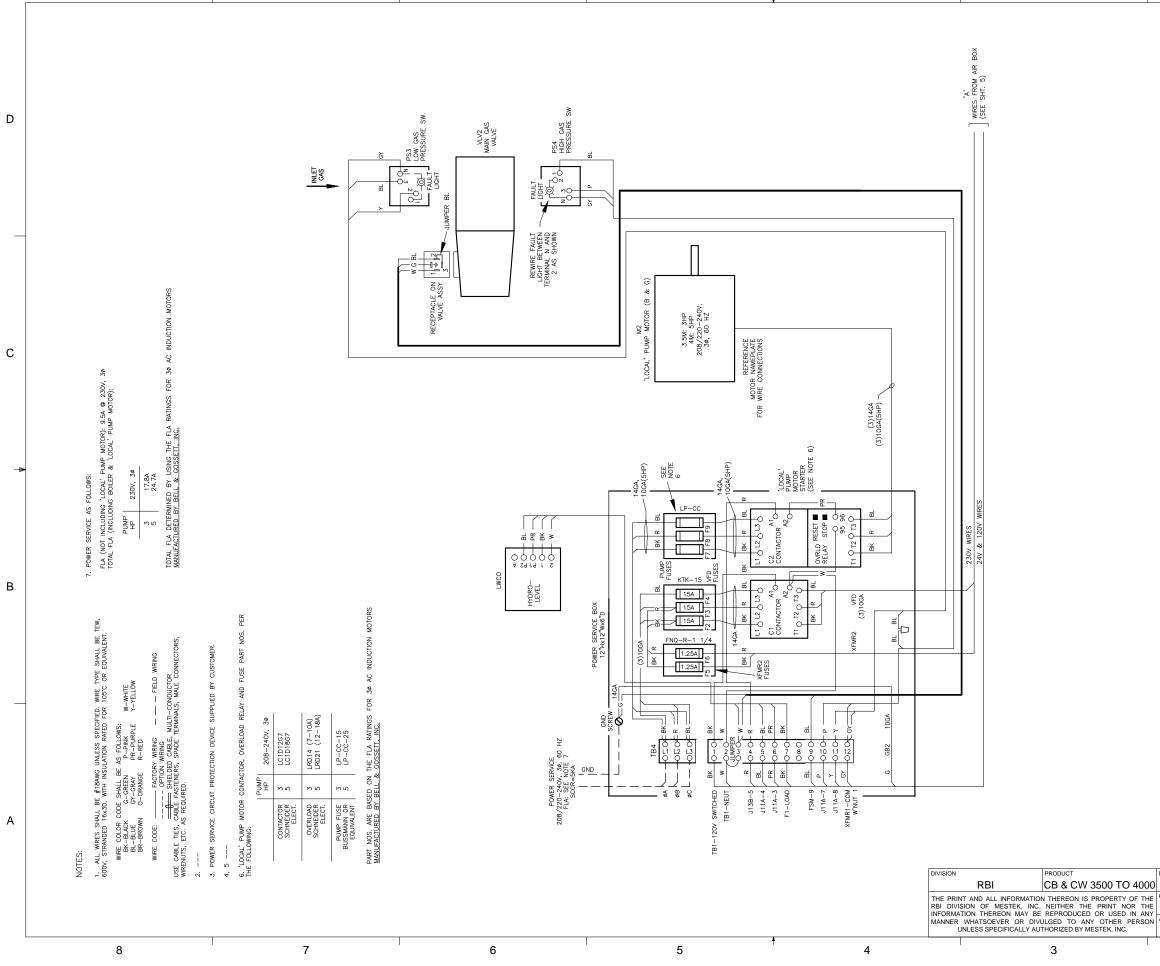
	DRAWN BY	DATE	DRAWING DES	DRAWING DESCRIPTION		
)	RT	08/28/12	CONNECTION DIAGRAM			
	CHECKED BY	DATE	DRAWING NUMBER			
	RT	08/28/12		42-0608		
	APPROVED BY	DATE	SHEET	SHEET SIZE	SCALE	REVISION
	JPC	08/28/12	5 of 6	В	N/A	D
2						

С

D

В

А



D

С

В

А

## 208/220-240V 3ø 60HZ

	DRAWN BY	DATE		DRAWING DESC	CRIPTION		
0	RT		08/28/12	CC	NNECTIC	N DIAGR	AM
Е	CHECKED BY	DATE		DRAWING NUM	BER		
E	RT		08/28/12	42-0608			
Ň	APPROVED BY	DATE		SHEET	SHEET SIZE	SCALE	REVISION
	JPC		08/28/12	6 of 6	В	N/A	D
2			1				